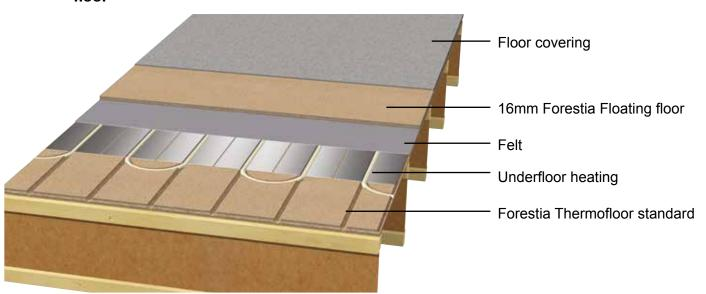
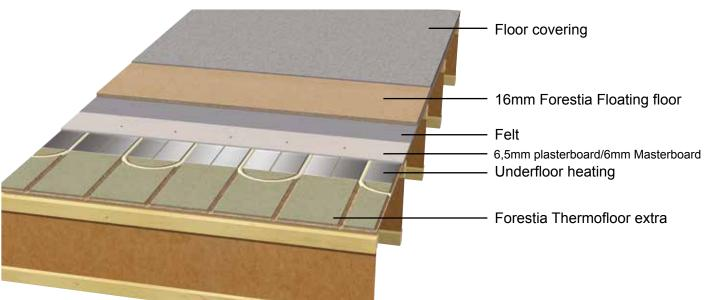
Forestia Thermofloor, alternative options

I 22mm Forestia Thermofloor Standard with floor covering as topfloor



2 25 mm Forestia Thermofloor Extra with floor covering as top floor

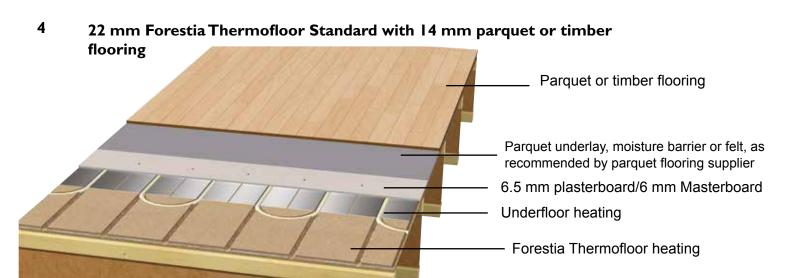


22 mm Forestia Thermofloor Standard with 14 mm parquet or timber flooring laid at right angles to heating pipes

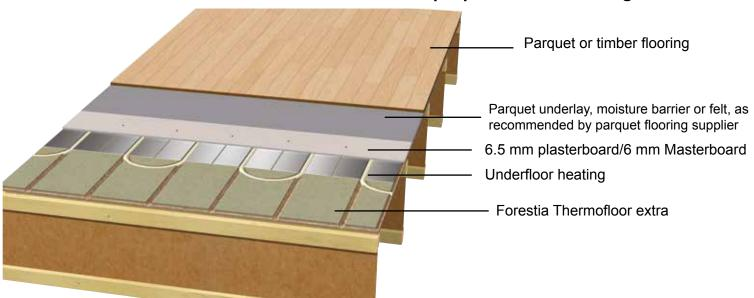
Parquet underlay, damp-proof barrier or felt, as recommended by parquet flooring supplier

Underfloor heating

Forestia Thermofloor heating



5 25 mm Forestia Thermofloor Extra with 14 mm parquet or timber flooring



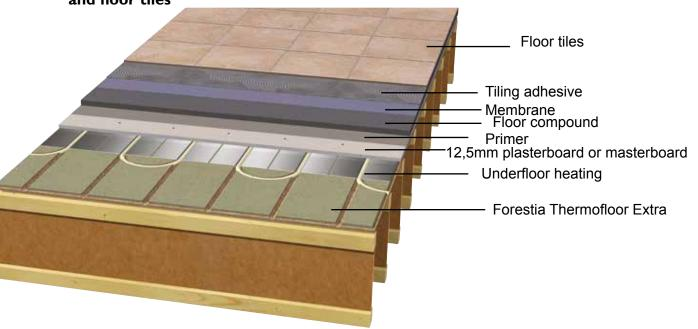


Forestia Thermofloor with carpet as top floor.
Carpets acting as a top floor are laid in the same way as top floors with floor covering (see Fig. 1 or Fig. 2)

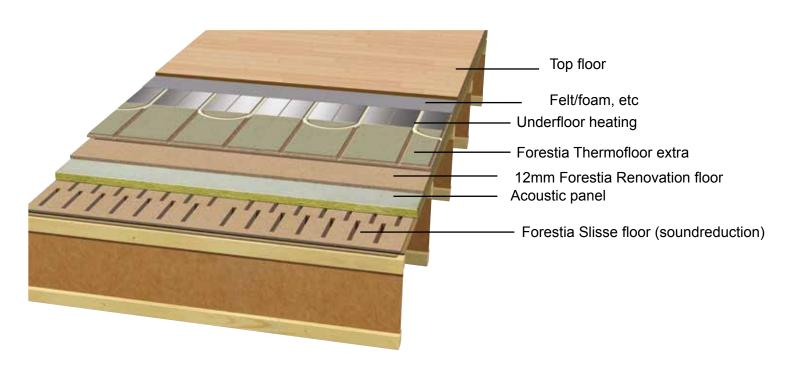


All floors with floor tiles must have joists at 300 mm centres. When installing in wet rooms, the membrane must be mounted between the primer and the tiling adhesive.

9 22 mm Forestia Thermofloor Standard or 25 mm Forestia Thermofloor Extra on joists, cc 300 mm, with self-levelling floor compound/Masterboard and floor tiles



10 Construction with sound insulation requirements



Forestia AS
Damvegen 31
N-2435 Braskereidfoss
Phone: +47 38 13 71 00
mail. forestia@byggma.no
www.forestia.no

